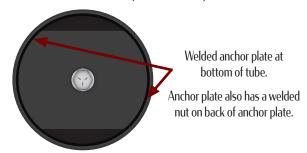



P: 877.465.4<u>344</u> F: 877<u>.465.404</u>2 www.oakstreetmfg.com

DURAFINISH OUTDOOR STAMPED STEEL DISC BASES

TUBE BOTTOM (BOTTOM)



TUBE BOTTOM (SIDE)

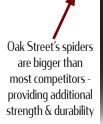


Oak Street uses a short bolt to screw into the welded anchor plate. This is a much improved method than the competitors, which use a long rod that will torque & stretch when force is applied - making it permanently loose.

Our bolt also has both a lock washer & a flat washer. The flat washer keeps the lock washer from catching on the anchor plate, preventing the bolt from becoming loose.

- Specially coated (DURAFINISH) to withstand outdoor conditions
- Constructed of black stamped steel for unparalleled strength & stability - will not fracture under heavier weights like cast iron bases
- Easy two-piece construction for quick assembly
- Includes non-marring adjustable levelers
- Spider attaches to tabletop with (8) 3/4" #10 screws
- Recommended to use 1 size larger base for bar height applications
- Compatible with 3" or 4" standard height or bar height tubes
- NOT suitable for oceanside or poolside applications.

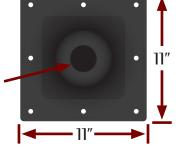
SPIDER / TUBE TOP (SIDE)



SPIDER (TOP)

1-3/4" umbrella hole in the spider

Spider is welded to the tube



BASE (TOP)








Stamped Steel base - most competitors use cast iron bases, which is a soft & brittle metal.



Welded glide tabs with hollow back not possible with cast iron bases drastically reduce the chances of having a bad tab for glides.



Inner steel tube and tension bolt located underneath the spider to stabilize umbrellas in outdoor conditions.

BASE SIZE	PART #	WEIGHT	LOCATION
18" Disc	OD-SSB18DISC	21 lbs	IA, NC
22" Disc	OD-SSB22DISC	32 lbs	IA, NC
30" Disc	OD-SSB30DISC	57 lbs	IA, NC

SUGGESTED STANDARD HEIGHT BASE APPLICATIONS

SQUARE TOPS	RECTANGULAR 24" TOPS	RECTANGULAR 30" TOPS	RECTANGULAR 36 - 42" TOPS	ROUND TOPS
24" x 24" : 18" Disc	24" x 24" : 18" Disc	30" x 36" : 22" Disc	36" or 42" x 48" : 22" Disc	30" Round : 18" Disc
30" x 30" : 18" Disc	24" x 36" : 22" Disc	30" x 48" : 22" Disc	36" or 42" x 60" : 30" Disc	36" Round : 22" Disc
36" x 36" : 22" Disc	24" x 48" : 22" Disc	30" x 60" : (2) 22" Discs	36" or 42" x 72" : (2) 22" Discs	42" Round : 22" Disc
42" x 42" : 30" Disc	24" x 60" : (2) 18" Discs	30" x 72" : (2) 22" Discs	36" or 42" x 96" : (3) 22" Discs	48" - 60" Round : 30" Disc
48" x 48" : 30" Disc	24" x 72" : (2) 18" Discs	30" x 96" : (3) 22" Discs		